Read it. Glue it. Write it.

A Fireman



New sight words: a

An Emergent Reader from www.hubbardscupboard.org © 2003


Read, Glue, and Write Version © 2008

Clipart Copyright © Microsoft Corporation 1987-2001. All rights reserved

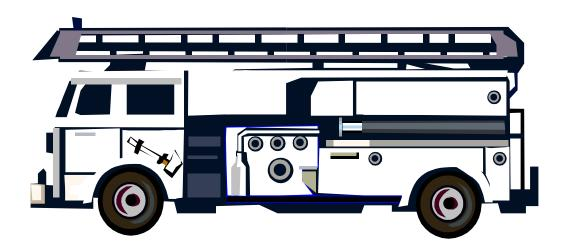


This is a fire.


ı			
ı			
ı			
ı			
ı			
ı			
ı			
ı			
ı			
ı			
ı			
ı			




This is a fire alarm.




This is a fire truck.



This is a hose.



Į	
Į	, I am a second and
Į	, I am a second and
Į	, I am a second and
Į	
Į	
Į	
ı	
Į	
ı	
ı	



This is a hat.



This is a fireman!

Suggestions for how to use this booklet

- 1) Have students read the sentences.
- 2) Then, have them cut and glue the sentences into the box on the correct page.
- 3) Then, use the line on each page to have students either practice writing the new sight word, one of the review sight words, or the entire sentence!

This is a fire.
This is a fire alarm.
This is a fire truck.
This is a hose.
This is a ladder.
This is a hat.
This is a fireman!